## The kairomone p-anisaldehyde increases the effectiveness of sticky traps for capturing *Neohydatothrips signifer* (Insecta: Thysanoptera) in yellow passion fruit (*Passiflora edulis*) crops

Yeisson Gutiérrez López<sup>1\*</sup>, Carlos J. Cocomá<sup>2</sup>, Tito Bacca<sup>3</sup>

#### Abstract

Thrips are important pest species in a wide variety of crops. Their cryptic behavior imposes a challenge for damage detection and population control with traditional methods (e.g., insecticides). Although the exploitation of chemical ecology strategies for thrip monitoring and mass-trapping is relatively widespread, the research in this regard in Neotropical regions is still scanty. In this study, we conducted a field experiment to test whether the kairomone *p*-anisaldehyde would increase the effectiveness of sticky traps for controlling (masstrapping) the thrip *Neohydatothrips signifier*. We found out that sticky traps equipped with the kairomone collected more thrips (nymphs + adults) through time, and this effect was not dependant on trap height. Additionally, we demonstrated that thrip incidence was quickly reduced in *Passiflora edulis* plants when surrounded by kairomone-containing sticky traps. Our results highlight the benefit of using kairomones in the integrated pest management programs for *N. signifier* as a straightforward selective method compatible with biological and chemical control strategies.

Key Words: Thrips, pest management, mass-trapping, chemical ecology, semiochemicals, lure.

## La kairomona p-anisaldehído incrementa la efectividad de trampas adhesivas para la captura de *Neohydatothrips signifer* (Insecta: Thysanoptera) en cultivos de maracuyá amarillo (*Passiflora edulis*)

#### Resumen

Los trips son especies plagas importantes en una gran variedad de cultivos. Su comportamiento críptico supone un desafío para la detección de los daños y el control con métodos tradicionales (ej., insecticidas). Aunque el uso de estrategias de ecología química para el monitoreo y colecta masiva se encuentra relativamente generalizado, la investigación al respecto en las regiones Neotropicales es aún escasa. En este estudio, llevamos a cabo un experimento de campo para probar si la kairomona *p*-anisaldehído aumenta la eficacia de las trampas adhesivas para

<sup>\*</sup> Corresponding author



#### CÓMO CITAR:

Gutiérrez López, Y., Cocomá, C.J., Bacca, T. (2022). The kairomone p-anisaldehyde increases the effectiveness of sticky traps for capturing *Neohydatothrips signifer* (Insecta: Thysanoptera) in yellow passion fruit (*Passiflora edulis*) crops. *Bol. Cient. Mus. Hist. Nat. Univ. Caldas, 26*(2), 195-208. https://doi.org/10.17151/bccm.2022.26.2.10



<sup>\*</sup>FR: 1-II-22. FA: 11-VI-22

<sup>&</sup>lt;sup>1</sup> Biólogo, Dr. rer. nat. Investigador PhD Asociado. Corporación Colombiana de Investigación Agropecuaria – Agrosavia. Centro de Investigación El Mira. Tumaco, Nariño, Colombia. email: ygutierrezl@agrosavia.co. 00000-0002-0166-2933 Google Scholar

<sup>&</sup>lt;sup>2</sup> Ing. Agrónomo Facultad de Ingeniería Agronómica, Departamento de Producción y Sanidad Vegetal, Universidad del Tolima, Ibagué, Colombia. email: cjcocomas@ut.edu.co

<sup>0000-0002-8665-2303</sup> 

<sup>&</sup>lt;sup>3</sup> Ing. Agrónomo, Ph.D. Profesor Titular. Universidad del Tolima, Departamento de Producción y Sanidad Vegetal, Facultad de Ingeniería Agronómica, Ibagué, Tolima, Colombia. email: titobacca@ut.edu.co.

<sup>(</sup>D) 0000-0002-2960-5527 Google Scholar

# 196 Yeisson Gutiérrez, Carlos J. Cocomá, Tito Bacca

controlar (colecta masiva) el trip *Neohydatothrips signifier*. Encontramos que las trampas pegajosas equipadas con la kairomona recolectaron mayor número trips (ninfas + adultos) a lo largo del tiempo, y este efecto no fue afectado por la altura de la trampa. Además, demostramos que la incidencia de trips se redujo rápidamente en plantas de *Passiflora edulis* cuando estaban rodeadas de trampas adhesivas que contenían kairomona. Nuestros resultados destacan el beneficio del uso de kairomonas en los programas de manejo integrado de plagas para *N. signifier* como un método sencillo y selectivo, compatible con estrategias de control biológico y químico.

**Palabras Clave:** Trips, manejo de plagas, colecta masiva, ecología química, semioquímicos, atrayente.

## Introduction

Thrips are pernicious pest species in numerous of crops worldwide (Lewis, 1997; Teulon et al., 1993). Although there are plenty of records of infestations and economic damage inflicted by trips in neotropical countries (Alves-Silva & Del-Claro, 2010), their management strategies have been comparatively more studied in temperate regions. In Colombia, the species *Neohydatothrips signifer* (Priesner, 1932) is considered as a key pest species of the yellow passion fruit *Passiflora edulis* (Sims, 1818) as it can inflict damage in up to 95% of the vegetative terminals and 75% of the flower buds (Salamanca et al., 2010; Santos et al., 2012b). This species was originally described in Mexico (Priesner, 1932), but it has also been recently recorded in other South American areas, including Colombia (Lima and Mound, 2016; Santos et al., 2012b). Besides attacking yellow passion-fruit crops, it is also known to infest *Brickellia argyrolepis* B. L. Rob. (Asteraceae) (Lima and Mound, 2016).

Previous studies have proposed a monitoring protocol (Santos et al., 2012a) which provides an economic threshold for *N. signifier* in yellow passion crops of 6-10 thrips per terminal bud depending on the mean temperature (Santos et al., 2012b). However, no study to date has attempted to establish the effectivity of sticky traps equipped with semiochemicals to control this pest species. The necessity for using kairomone-baited sticky traps to collect thrips arises because of the thigmokinetic behavior (i.e., occupation of narrow spaces within plant organs) that these insects and their damage (Childers, 1997). Consequently, kairomone-baited sticky traps are suitable for early detection of thrips and can be even helpful for mass trapping thrips during an infestation depending on trap density, as shown by previous studies (Kawai, 1990; Lim et al., 2013; Lim and Mainali, 2009; Sampson and Kirk, 2013). In some crops with significant affectation by thrips (i.e., peanut, tobacco and tomato), the control strategy was based mainly on systemic and foliar insecticides (Mouden et al., 2017; Riley et al., 2018). However, the cryptic behavior of thrips hampers the

action of insecticides (i.e., they are harder to reach) (Kirk et al., 2021). Furthermore, it is well known that misuse of synthetic pesticides in agricultural environments may disrupt needed ecological interactions (i.e., biological control by natural enemies) and induce insecticide-resistance evolution (Desneux et al., 2007; Gutiérrez, 2020; Mahmood et al., 2016; Mouden et al., 2017). Additionally, the utilization of broad-spectrum insecticides is not advisable in yellow passion fruit crops as *P. edulis* is strictly self-incompatible and relies heavily on bee pollination (Jaramillo et al., 2009; Junqueira et al., 2013). Therefore, the usage of semiochemicals represents a viable alternative for controlling thrips in yellow passion fruit crops. Semiochemicals as kairomones (e.g., *p*-anisaldehyde) are usually regarded as long-lasting, species-specific (i.e., not harmful for natural enemies), innocuous (i.e., safe for the environment) and cost-effective (Kirk et al., 2021; Sampson and Kirk, 2013).

The kairomone *p*-anisaldehyde (also known as 4-methoxybenzaldehyde) is an organic compound that belongs to the class of benzaldehydes. Some studies have reported that *p*-anisaldehyde can be toxic to several arthropod species, including *Aedes albopictus* (Skuse) (Hao et al., 2014), *Dermatophagoides* spp. (Neri et al., 2006), *Haematobia irritans irritans* (L.) (Showler and Harlien, 2018), and *Lycoriella ingenua* (Dufour) (Park et al., 2006). Nevertheless, this kairomone was proven to be useful to increase the attractiveness of traps against the thrip species *Frankliniella intonsa* (Trybom), *F. occidentalis* (Pergande), *F. tritici* (Fitch), *Limothrips cerealium* (Haliday), *Thrips fuscipennis* Haliday, *T. hawaiiensis* (Morgan), *T. imaginis* Bagnall, *T. major* Uzel, *T. obscuratus* (J. C. Crawford), *T. pillichi* Priesner, *T. tabaci* Lindeman, *T. vulgatissimus* Haliday (see a review in Koschier 2008; Kirk et al. 2021).

To the best of our knowledge, there are no formal studies that tested the attractiveness of p-anisaldehyde to N. signifier. In this study, we assessed the effect of adding the kairomone p-anisaldehyde to sticky traps for the control of the thrip N. signifier in passion fruit crops in field conditions. Additionally, we evaluated the effect of trap height on the capture efficiency of kairomone-containing sticky traps to increase its effectiveness in passion-fruit crops.

## Materials and Methods

## Study site and experimental setup

The experiment was conducted at the Centro Universitario Regional Del Norte – Universidad del Tolima (CURDN) located in the municipality of Armero-Guayabal (4°59'45" N, 74°54'23" W, Tolima, Colombia). This locality lies at 300 m in flat terrain, has 28°C mean annual temperature, 1600 mm mean annual precipitation, and 71% relative humidity. We established a 50 x 68 m plot within a 3400 m2 passion-fruit production area with 2 m between rows and 3 m between-plants distances. The

198 Yeisson Gutiérrez, Carlos J. Cocomá, Tito Bacca

entire crop received biweekly applications of biological insecticides (in a rotative manner) for pest control: spinetoram (spinosyn J + spinosyn L), entomopathogenic microorganisms (*Beauveria bassiana*, *Lecanicillium lecanii* and *Bacillus thuringiensis*), and plant extracts (*Allium sativum* and *Capsicum* spp.).

We installed 30 sticky traps in the experimental plot at 1 m height; 15 traps containing the kairomone *p*-anisaldehyde, and the remaining 15 traps were regarded as the control treatment. Two to three traps were placed in every-other row spanning 23 rows, and the traps within a single row were separated by 20 m. The traps that belong to the two different experimental treatments were randomly distributed within the plot (trap arrangement is shown in Fig. S1). All sticky traps were made with 20 x 25 cm straw cardboards wrapped with blue adhesive paper (490 nm) as the blue color appears to be more attractive to thrips (Brødsgaard, 1989; Kirk et al., 2021; Natwick et al., 2007; Pobozniak et al., 2020). Both faces of the trap were impregnated with gear lubricant as an insect-immobilizing medium (Valvulina SAE 140 API GL-1, Lubry, Colombia). The kairomone-containing traps were modified by cutting open a 2.5 x 5 cm window in the center of the cardboard to fit the sachet of Trip-Lure FG (Avgust Colombia S.A.S., Colombia) with 1.035 mg of p-anisaldehyde (active ingredient) and 1.08 g of inert material. The collecting permit for this study was granted by the Autoridad Nacional de Licencias Ambientales (ANLA) - resolution No. 02191 (November 27 of 2018).

#### Kairomone attraction assessment

All traps were monitored weekly for four months (November 2019 – February 2020), and samples for 15 time points were obtained. Every trap was inspected under a stereomicroscope (SMZ445, Nikon, Tokyo), and thrip number was recorded (adults and nymphs combined). After every monitoring event, all traps were washed, and the insect-immobilizing medium was renewed. The kairomone was replaced every three weeks (according to the manufacturer, the activity of the kairomone in field conditions may last from four to six weeks).

#### Thrip incidence

We sampled thrips in the terminal branches of the passion-fruit plants the same day that sticky traps were collected. Therefore, 15 sampling events in the plant adjacent to every sticky trap were carried out. The sampling of every plant was performed by beating three times one branch against a white letter paper (22x28 cm) as described by Santos et al. (2012a). Three sub-samples (i.e. sampling of one branch) were collected in every plant, and the data were pooled.

## Trap-height effect

We ran an additional field assay in order to assess if the effectiveness of the sticky traps baited with the kairomone *p*-anisaldehyde was dependant on trap height. In this case, we installed sticky traps (trap format and spacing similar as described above) following a two-factor experiment. Traps with and without *p*-anisaldehyde were placed at 1, 1.6 or 2 m. Each experimental treatment was replicated five times (N=30), and the traps were inspected for five weeks. Kairomone replacement and weekly renovation of the insect-immobilizing medium was conducted as described above.

#### Insect identification

The thrips collected using the sticky traps and sampling directly in the passion-fruit plants were identified as *N. signifer* using the taxonomic keys by Mound (1996) and Lima and Mound (2016). Additionally, representative specimens were sent to a consultant (Bioquiality Agro Pa. Sas., Colombia) to confirm the taxonomic identification.

#### Data analysis

All statistical analyses were performed in R 4.0.2 (Core Team 2019) using RStudio (RS Team 2015). Insect counts from all assays were analyzed through generalized linear mixed-effects models (Bolker et al., 2009). First, data distribution was identified as negative binomial in all three analyses using the library fitdistrplus (Delignette-Muller et al., 2019). Subsequently, the models were fitted using the function 'glmer. nb' from the lme4 library (Bates et al., 2015). For kairomone attraction and thrip incidence, treatment (kairomone or control) and time-point (i.e., weekly evaluation) were included as fixed effects, and trap and row number were included as random effects. On the other hand, for trap-height effect-assessment, as we intended to focus on the effect of trap height rather than in the temporal variation of the caught insects, treatment (kairomone or control) and height were the fixed effects, and time-point, and trap and row number were the random effects.

Type-II analysis of variance tables were used to assess the significance of terms in the models using the 'Anova' function from the car library (Fox and Weisberg, 2018). The library performance (D Lüdecke et al., 2019) was used to inspect and plot the model diagnostics, and figures were made using the libraries sjPlot (Daniel Lüdecke, 2016) and ggplot2 (Wickham, 2016).

## Results

#### Kairomone attraction

The number of collected thrips in the sticky traps was affected by both the treatment and the time-point in a two-way interaction (c2 = 5.98, df = 1, P = 0.014, see Fig. S2 for regression diagnostics). The traps baited with the kairomone *p*-Anisaldehyde trapped a significantly higher number of thrips than the control traps, and the number of trapped insects was reduced towards the end of the experiment (i.e., after 15 weeks) (Fig. 1a). On average, every sticky trap baited with *p*-anisaldehyde trapped 17.29 ± 1.82 thrips in a week, while every control trap collected 7.19 ± 0.69 thrips in the same period.

#### Thrip incidence

The number of thrips collected in the branches surrounding the sticky traps did not allow to differentiate whether the traps were baited with the kairomone or not. Yet, there was an effect of time-point on thrip incidence (c2 = 1035.41, df = 1, P < 0.001, see Fig. S3 for regression diagnostics). This implies that the number of thrips was significantly decreased through time (Fig. 1b). On average, 4.55 ± 0.89 thrips were collected on the surrounding branches of a trap (data from three branches pooled). However, after 15 weeks of consecutive trap activity, the number of thrips was reduced to 0.87 ± 0.84 individuals near a trap.

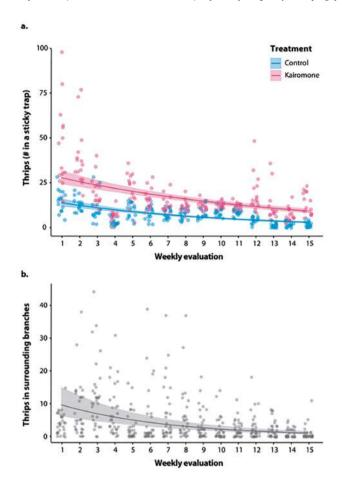
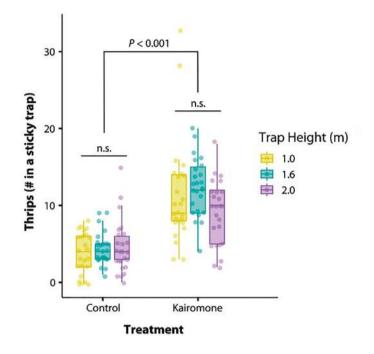


Figura 1. Results of the kairomone attraction assessment during 15 weeks. (a). The sticky traps equipped with the kairomone *p*-anisaldehyde caught a significantly higher number of *Neohydatothrips signifier* than the control traps (i.e., without kairomone), but the number of caught insects decreased with time in both treatments (see Fig. S2 for regression diagnostics). (b) The number of thrips collected in the plants surrounding the traps was significantly reduced over time, but no statistical difference was detected between the experimental treatments (with and without kairomone) (see Fig. S3 for regression diagnostics). Source: Original from the authors

#### Trap-height effect

We did not detect any effect of trap height on the number of thrips collected. Nevertheless, it was again evident that the sticky traps baited with *p*-anisaldehyde were more effective than the control traps (c2 = 51.87, df = 1, *P* < 0.001, see Fig. S4 for regression diagnostics) (Fig. 2).



**Figura 2.** The height of the trap did not affect the number of *Neohydatothrips signifier* caught. However, the sticky traps equipped with the kairomone consistently caught a significantly higher number of thrips (see Fig. S4 for regression diagnostics). Source: Original from the authors

#### Discussion

202

This is the first study to report the effective usage of *p*-anisaldehyde as an attractant of *N. signifier* in yellow passion fruit crops. We demonstrated that equipping sticky traps with the commercially available *p*-anisaldehyde significantly increases the capture of this pest species in field conditions. Besides, this is the first time that the effectiveness of *p*-anisaldehyde has been demonstrated for a thrips species in the genus *Neohydatothrips* because, thus far, this compound was only used against pest thrip species belonging to the genera *Frankliniella, Limothrips* and *Thrips* (Kirk et al., 2021; Koschier, 2008).

In a first assay, we demonstrated that the addition of *p*-anisaldehyde increased captures of *N. signifier* by up to 292% in blue sticky traps (at the first census, we collected  $14.93 \pm 3.46$  thrips/trap in the control treatment and  $43.60 \pm 13.29$  thrips/trap in the kairomone treatment). Nevertheless, the number of caught thrips in both treatments decreased throughout the study, indicating a local reduction of

the population. Considering that our experiment was conducted in yellow passion fruit crops that received the application of biological insecticides (see materials and methods section for further details), the number of *N. signifier* caught by the sticky traps (both with and without p-anisaldehyde) in the first weeks was considerably high. This phenomenon might indicate that insecticide application was not effective to control *N. signifier*, which was also pointed out by previous studies (Kirk et al., 2021; Mouden et al., 2017). Regarding the efficiency of the sticky traps, our results are in line with several previous studies comparing sticky traps with and without semiochemicals (i.e., pheromones, kairomones) which reported increases in thrip captures in the range of 20-300 % (Broughton and Harrison, 2012; Covaci et al., 2012; Sampson and Kirk, 2013).

Moreover, in a second assay, we compared the performance of blue sticky traps with and without p-anisaldehyde installed at different heights (i.e., 1, 1.6, and 2m). We found out that trap height did not affect the performance of the trap, and still, the kairomone-equipped traps caught significantly more thrips than control traps. This result implies that implementing mass-trapping campaigns using sticky traps equipped with commercially available *p*-anisaldehyde in real field conditions might be more accessible and more straightforward for the producers. However, although yellow passion fruit plants usually have a c.a. 2 m trellis (Jaramillo et al., 2009), it would be necessary to consider the phenological stage of the crop and install the traps in the proximity of flower buds and vegetative terminals.

While in glasshouses, the sticky traps are usually installed in a high-density arrangement (i.e., less than four meters between traps), in this study, we installed the traps more spaced apart ( $\geq 20$  m) to avoid introducing noise in the experiment. As shown by Teulon et al. (2007), baited traps can influence the catching of non-baited traps in a 10 m radius. Therefore, we regard that our design truly compares baited versus non-baited sticky traps, and such arrangement can be helpful for thrip population monitoring. Nevertheless, an additional study considering distances between traps should be carried out to determine the optimal arrangement for significant thrip control at the plot level. Normally, if mass trapping is intended, a higher density arrangement should be considered (Sampson and Kirk, 2013).

Considering the underlying mechanism for increased attractiveness of *N. signifer* to traps equipped with *p*-anisaldehyde, it is worth noticing that the behavioral response of thrips towards this compound had not been studied so far. Even though several semiochemicals have been successfully used to increase the collection of many thrip species, the underlying mechanism of this interaction (i.e., chemical ecology) is poorly understood. Most studies, including ours, are based on demonstrating increased catches in the field, glass-house conditions, or directional orientation in laboratory bioassays (Kirk et al., 2021). Therefore, more detailed studies are needed

to understand the effects of the semiochemicals that are considered to attract thrips. Our study demonstrates that equipping blue sticky traps with the commercial kairomone *p*-anisaldehyde can be an effective strategy to quickly reduce the population of *N. signifer* in yellow passion fruit crops. In future studies, it would be interesting to test different trap arrangements and compare the effectiveness of *p*-anisaldehyde against other semiochemicals used for thrips control, such as ethyl nicotinate and methyl isonicotinate. Such compounds are widely used and have proven to increase the mass trapping of several thrip species (Kirk et al., 2021; Teulon et al., 2017). Additionally, assessment of thrip population size and crop damage should be ideally conducted along with the monitoring of sticky traps to provide evidence of effectiveness and economic viability of this technique as a mass-trapping method.

## Acknowledgements

We thank Fitogranos that kindly provided some of the materials needed to conduct this study (traps and the lures), and María F. Millán for her diligent help with fieldwork. This research was financed with a grant by the Universidad del Tolima conceded to TB.

**Author contributions:** TB designed the experiment. CJC collected the data. YG, and TB analyzed the data. YG led the writing of the manuscript, which was revised and approved by all of the authors.

Conflict of Interest: The authors declare that they have no conflict of interest.

**Ethical approval:** All applicable national guidelines for the care and use of animals were followed.

## References

Alves-Silva, E., & Del-Claro, K. (2010). Thrips in the Neotropics: what do we know so far. Trends in Entomology, 6(1), 77-88. http:// www.leci.ib.ufu.br/pdf/ENT%2042%20Final.pdf

Bates, D., Maechler, M., Bolker, B., & Walker, S. (2015). Ime4: Linear mixed-effects models using Eigen and S4. R package version 1.1–7. 2014. Bolker, B. M., Brooks, M. E., Clark, C. J., Geange, S. W., Poulsen, J. R., Stevens, M. H. H., & White, J.-S. S. (2009). Generalized

Delignette-Muller, M. L., Dutang, C., Pouillot, R., Denis, J.B., & Siberchicot, A. (2019). *Package 'fitdistrplus.'* R Foundation for Statistical Computing.

linear mixed models: a practical guide for ecology and evolution. *Trends in Ecology & Evolution*, 24(3), 127-135. https://doi.org/10.1016/j.tree.2008.10.008

Brødsgaard, H. F. (1989). Coloured sticky traps for Frankliniella occidentalis (Pergande)(Thysanoptera, Thripidae) in glasshouses. *Journal of Applied Entomology*, 107(1-5), 136-140.

https://doi.org/10.1111/j.1439-0418.1989.tb00240.x

Broughton, S., & Harrison, J. (2012). Evaluation of monitoring methods for thrips and the effect of trap colour and semiochemicals on sticky trap capture of thrips (Thysanoptera) and beneficial insects (Syrphidae, Hemerobiidae) in deciduous fruit trees in Western Australia. Crop Protection, 42, 156-163. https://doi.org/10.1016/j.cropro.2012.05.004

Childers, C.C. (1997) Feeding and Oviposition Injuries to Plants. In: Lewis, T., Ed., Thrips as Crop Pests, CAB International (pp.505-537). Covaci, A. D., Oltean, I., & Pop, A. (2012). Evaluation of pheromone lure as mass-trapping tools for western flower thrips. *Bulletin UASVM Agriculture*, 69, 333-334.

Desneux, N., Decourtye, A., & Delpuech, J.-M. (2007). The sublethal effects of pesticides on beneficial arthropods. Annual Review of Entomology, 52, 81-106. https://doi.org/10.1146/annurev.ento.52.110405.091440

Fox, J., & Weisberg, S. (2018). An R Companion to Applied Regression. Sage Publications.

Gutiérrez, Y. (2020). Multiple mechanisms in which agricultural insects respond to environmental stressors: canalization, plasticity

and evolution. Revista de Ciencias Agrícolas, 37(1), 90-99. https://doi.org/10.22267/rcia.203701.129

- Hao, H., Wei, J., Dai, J., & Du, J. (2014). Host-seeking and blood-feeding behavior of Aedes albopictus (Diptera: Culicidae) exposed to vapors of geraniol, citral, citronellal, eugenol, or anisaldehyde. *Journal of Medical Entomology*, 45(3), 533-539.
- Jaramillo, J., Cárdenas, J., & Orozco, J. (2009). Manual sobre el cultivo del maracuyá (Passiflora edulis) en Colombia. Produmedios.
- Junqueira, C. N., Yamamoto, M., Oliveira, P. E., Hogendoorn, K., & Augusto, S. C. (2013). Nest management increases pollinator density in passion fruit orchards. *Apidologie*, 44(6), 729-737.
- https://hal.archives-ouvertes.fr/hal-01201340/document
- Kawai, A. (1990). Control of Thrips palmi Karny in Japan. Japan Agricultural Research Quarterly, 24(1), 43-48.
- Kirk, W. D. J., de Kogel, W. J., Koschier, E. H., & Teulon, D. A. J. (2021). Semiochemicals for thrips and their use in pest management. Annual Review of Entomology, 66, 101-119.
- https://doi.org/10.1146/annurev-ento-022020-081531
- Koschier, E. H. (2008). Essential oil compounds for thrips control–a review. Natural Product Communications, 3(7). https://doi. org/10.1177/1934578X0800300726
- Lewis, T. (1997). Thrips as crop pests. Cab International.
- Lim, U. T., Kim, E., & Mainali, B. P. (2013). Flower model traps reduced thrips infestations on a pepper crop in field. *Journal of Asia-Pacific Entomology*, 16(2), 143-145. https://doi.org/10.1016/j.aspen.2012.12.007
- Lim, U. T., & Mainali, B. P. (2009). Optimum density of chrysanthemum flower model traps to reduce infestations of Frankliniella intonsa (Thysanoptera: Thripidae) on greenhouse strawberry. Crop Protection, 28(12), 1098-1100. https://doi.org/10.1016/j.cropro.2009.07.012
- Lima, E. F. B., & Mound, L. A. (2016). Species-richness in Neotropical Sericothripinae (Thysanoptera: Thripidae). Zootaxa, 4162(1), 1-45. https://doi.org/10.11646/zootaxa.4162.1.1
- Lüdecke, D, Makowski, D., & Waggoner, P. (2019). Performance: assessment of regression models performance. *R Package Version 0.4, 2.* Lüdecke, Daniel. (2016). sjPlot: data visualization for statistics in social science. *R Package Version, 2*(1).
- Mahmood, I., Imadi, S. R., Shazadi, K., Gul, A., & Hakeem, K. R. (2016). Effects of pesticides on environment. In *Plant, soil and microbes* (pp. 253–269). Springer.
- Mouden, S., Sarmiento, K. F., Klinkhamer, P. G. L., & Leiss, K. A. (2017). Integrated pest management in western flower thrips: past, present and future. *Pest Management Science*, 73(5), 813-822. https://doi.org/10.1002/ps.4531
- Mound, L. A., & Marullo, R. (1996). The thrips of Central and South America: an introduction (Insecta: Thysanoptera). Associated Publishers. Natwick, E. T., Byers, J. A., Chu, C., Lopez, M., & Henneberry, T. J. (2007). Early Detection and Mass Trapping of Frankliniella occidentalis, and Thrips tabaci in Vegetable Crops. Southwestern Entomologist, 32(4), 229-238. https://doi.org/10.3958/0147-1724-32.4.229
- Neri, F., Mari, M., & Brigati, S. (2006). Control of Penicillium expansum by plant volatile compounds. *Plant Pathology*, 55(1), 100-105. https://doi.org/10.1111/j.1365-3059.2005.01312.x
- Park, I., Choi, K., Kim, D., Choi, I., Kim, L., Bak, W., Choi, J., & Shin, S. (2006). Furnigant activity of plant essential oils and components from horseradish (Armoracia rusticana), anise (Pimpinella anisum) and garlic (Allium sativum) oils against Lycoriella ingenua (Diptera: Sciaridae). Pest Management Science: Formerly Pesticide Science, 62(8),723-728. https://doi.org/10.1002/ps.1228
- Pobozniak, M., Tokarz, K., & Musynov, K. (2020). Evaluation of sticky trap colour for thrips (Thysanoptera) monitoring in pea crops (*Pisum sativum L.*). Journal of Plant Diseases and Protection, 127(3),307-321. https://doi.org/10.1007/s41348-020-00301-5
- Priesner, H. (1932). Neue Thysanopteren aus Mexiko, gesammelt von Prof. Dr. A. Dampf. Wiener Entomologische Zeitung, 49(3), 170-185. https://www.zobodat.at/pdf/WEZ\_49\_0170-0185.pdf
- Riley, D., Sparks Jr, A., Srinivasan, R., Kennedy, G., Fonsah, G., Scott, J., & Olson, S. (2018). Thrips: Biology, ecology, and management. In Sustainable Management of Arthropod Pests of Tomato (pp. 49–71). Elsevier.
- Salamanca Bastidas, J., Varón Devia, E. H., & Santos Amaya, O. (2010). Breeding and Test of the Predatory Capacity of Chrysoperla externa on Neohydatothrips signifer, a Pestiferous Trips of the Passion Fruit Crop. Ciencia & Tecnología Agropecuaria, 11(1), 31-40. https://doi.org/10.21930/rcta.vol11\_num1\_art:192
- Sampson, C., & Kirk, W. D. J. (2013). Can mass trapping reduce thrips damage and is it economically viable? Management of the western flower thrips in strawberry. PLoS One, 8(11). https://doi.org/10.1371/journal.pone.0080787
- Santos Amaya, O., Varón Devia, E. H., & Floriano, J.A. (2012a). Propuesta de muestreo para Neohydatothrips signifer (Thysanoptera: Thripidae) en el cultivo de maracuyá. Pesquisa Agropecuaria Brasileira, 47(11), 1572-1580. https://doi.org/10.1590/S0100-204X2012001100003
- Santos Amaya, O., Varón Devia, E. H., Gaigl, A., & Floriano, J.A. (2012b). Nivel de daño económico para Neohydatothrips signifer (Thysanoptera: Thripidae) en maracuyá en el Huila, Colombia/Economic injury level for Neohydatothrips signifer (Thysanoptera: Thripidae) in passion fruit at the Huila region, Colombia. *Revista Colombiana de Entomología*, 38(1), 23. http:// www.scielo.org.co/pdf/rcen/v38n1/v38n1a04.pdf
- Showler, A. T., & Harlien, J. L. (2018). Effects of the botanical compound p-anisaldehyde on horn fly (Diptera: Muscidae) repellency, mortality, and reproduction. *Journal of Medical Entomology*, 55(1), 183-192. https://doi.org/10.1093/jme/tjx183
- Sims, J. (1818). Passiflora edulis. Botanical Magazine, 45, 1989-1990.
- Team, R. C. (2019). A language and environment for statistical computing. Vienna, Austria: R Foundation for Statistical Computing; 2012. URL Https://Www. R-Project. Org.
- Team, Rs. (2020). RStudio: integrated development for R. In RStudio, PBC, Boston, MA URL http://www.rstudio.com/.
- Teulon, D.A.J, Davidson, M. M., Perry, N. B., Nielsen, M.-C., Castañé, C., Bosch, D., Riudavets, J., Van Tol, R., & de Kogel, W. J. (2017). Methyl isonicotinate—a non-pheromone thrips semiochemical—and its potential for pest management. *International Journal of Tropical Insect Science*, 37(2), 50-56. https://doi.org/10.1017/S1742758417000030
- Teulon, D.A.J., Butler, R. C., James, D. E., & Davidson, M. M. (2007). Odour-baited traps influence thrips capture in proximal unbaited traps in the field. *Entomologia Experimentalis et Applicata*, 123(3), 253-262. https://doi.org/10.1111/j.1570-7458.2007.00554.x
- Teulon, D.A.J., Penman, D. R., & Ramakers, P. M. J. (1993). Volatile chemicals for thrips (Thysanoptera: Thripidae) host finding and applications for thrips pest management. *Journal of Economic Entomology*, 86(5), 1405-1415. https://doi.org/10.1093/jee/86.5.1405
- Wickham, H. (2016). ggplot2: elegant graphics for data analysis. Springer.

# Supplementary material

206

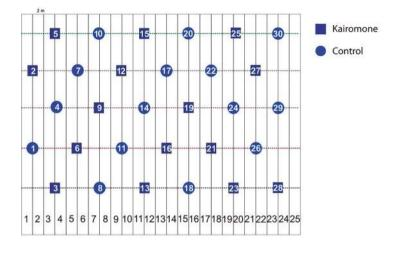
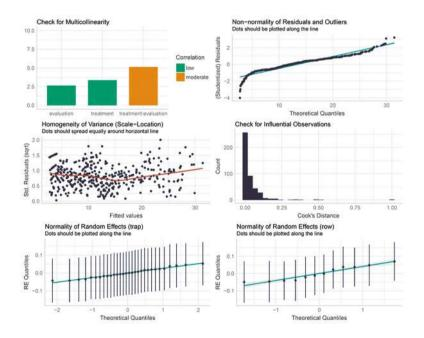


Figura. S1. Arrangement of sticky traps in the experimental plot of passion fruit (*Passiflora edulis*). Source: Original from the authors



**Figura. S2.** Regression diagnostics for GLMM for number of *Neohydatothrips signifier* caught in sticky traps equipped with the kairomone *p*-anisaldehyde (see Fig. 1a). Source: Original from the authors

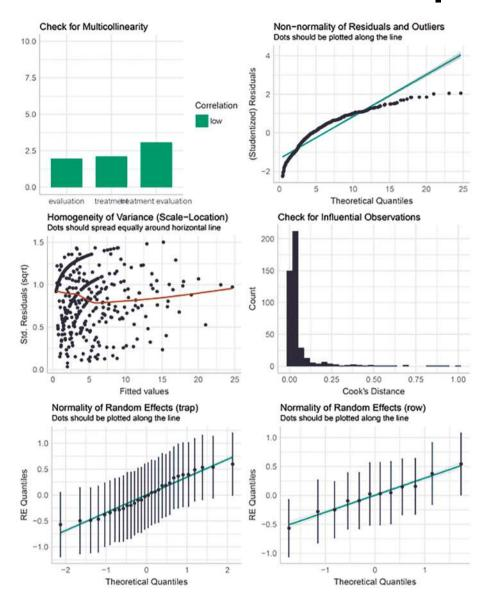


Figura. S3. Regression diagnostics for GLMM for number of *Neohydatothrips signifier* caught in the plants surrounding the sticky traps (see Fig. 1b). Source: Original from the authors

208

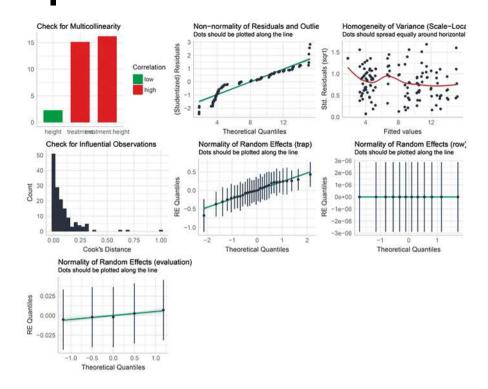


Figura. S4. Regression diagnostics for GLMM for number of *Neohydatothrips* signifier caught in sticky traps installed at different heights (see Fig. 2). Source: Original from the authors